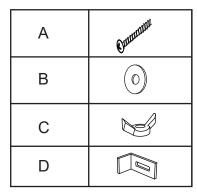
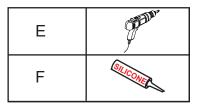
## **Installation Instructions**

## Hardwares(included)

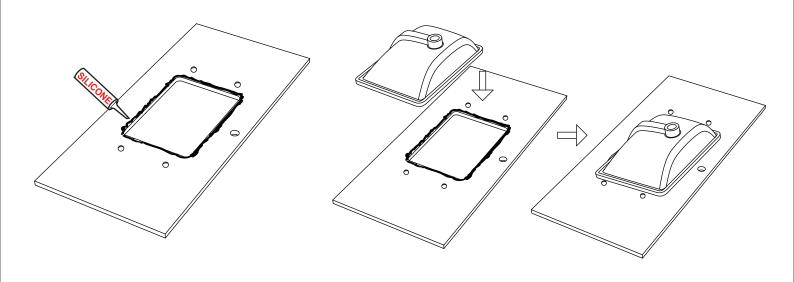


Tools(don't included)

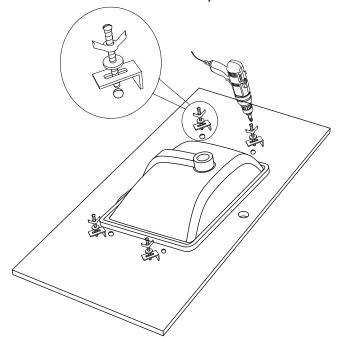


Step 1 Put some Slicone on the back side

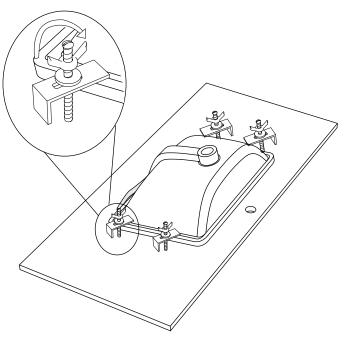
Step 2 Put the basin on the right postion



Step 3 Make the A,B,C,D part together and screw the total part



Step 4 Screw the total part on the top and strengthen the part C



Step 5 Put more slicone sround the basin

